



0.26mm Motion etMEMSTM Free Space Attenuator Chip

(Protected by US patents pending)

Product Description

The $\it{etMEMS^{TM}}$ series of free space variable optic attenuator (FS-VOA) is based on a proprietary patent pending micro-electromechanical mechanism featuring exceptionally compact size with large shutter movement, simple construction, and direct drive. The $\it{etMEMS^{TM}}$ series of FS-VOA is designed to completely block a collimated light beam <= 260 μ m in diameter and be operated in air without the need for hermetic seal and is fully compliant with the Telcordia 1209 and 1221 reliability standards. The device is ideally suited to be integrated into laser and coherent detection systems.

The different movement FS-VOA chip up to 700um is available, please contact us.

Performance Specifications

FS Series VOA/Shutter	Min	Typical	Max	Unit	
Attenuation Resolution		Continuous	,		
Shutter Movement	·	260	•	μ m	
Response Time	·	20	60	ms	
Optical Power Handling		400		mW	
Driving Voltage ^[1]		3.5	4	٧	
Device Resistance		60 ^[2]	95	Ohm	
Power Consumption		190	210	mW	
Resonant Frequency	1000	•	•	Hz	
Operating Temperature	-5	•	75	°C	
Storage Temperature	-40		85	°C	
Reliability	Telcordia 1209 and 1221				
Package Dimension	ge Dimension See drawing				

Notes:

- [1]. For full dynamic range.
- [2]. At voltage 3.5V.

Features

- Compact
- High Reliability
- Low IL, PDL, WDL & TDL
- Intrinsic tolerance to ESD

Applications

- Power Control
- Power Regulate
- Channel Balance
- Instrumentation

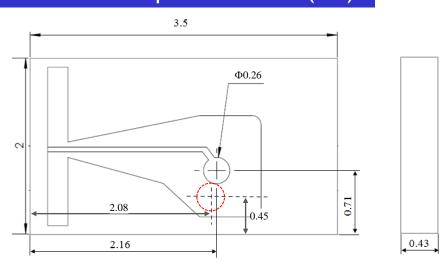


Revised on 5/2/21 (Click here for latest revision)



Free Space etMEMS™ Attenuator/Shutter Chip

Mechanical Footprint Dimensions (mm)

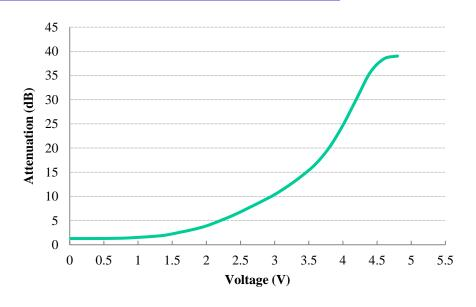


NOTES

• The red dash-line represents the shutter position under ~3.5V.

*Product dimensions may change without notice. This is sometimes required for non-standard specifications.

VOA Performance







Free Space etMEMS™ Attenuator/Shutter Chip

Electronic Driving Instruction

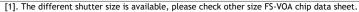
NOTES

- Electrode pads on front surface are for control voltage without polarity.
- Do not apply more than 5V.

Order Instruction

P/N: FSVOA-26111010C (New standard) FSVOA-261110101-C (Old)

FSVOA -	26	1		1	0		0	С
	Shutter size	Wavelength	VOA type	Shutter surface	Package Configuration	Chip design	Electric connection	
	φ260um = 26 ^[1]	1.		Gold coated = 1		Standard = 1 Special = 0	No PIN = 0	Bare chip = C



[2]. The different orientation or customization might be available, please contact us.

